

GLOBAL FUND SUPPORT TO VOLUNTARY MEDICAL MALE CIRCUMCISION

Dr Ade Fakoya, MD. FRCP Senior HIV Specialist, the Global Fund

.

September 2012















Summary

- To describe Global Fund current portfolio and investments in VMMC
- To explore the new Global Fund Strategy and the opportunities for maximizing investments in high impact interventions
 - What does the current Global Fund Portfolio look like?
 - What would we like it to look like?
 - How can we get there?



Where we are:

RESULTS FROM GLOBAL FUND-SUPPORTED HIV PROGRAMS, 2002 TO MID 2012

| | | | GLOBAL FUND REGION | | | | | |
|--|-------------------------------|---------------|--------------------|--|--------------------------------------|---------------------------------------|---------------------------|--|
| INDICATOR | SCALE-UP SINCE END 2010 | TOTAL | ASIA | EASTERN EUROPE AND CENTRAL ASIA | LATIN AMERICA AND CARIBBEAN | MIDDLE East and North Africa | SUB- Saharan Africa | |
| People currently receiving ARV therapy | 20% | 3,600,000 | 560,000 | 24,000 | 130,000 | 79,000 | 2,800,000 | |
| HIV-positive pregnant women receiving ARV prophylaxis for PMTCT | 50% | 1,500,000 | 98,000 | 37,000 | 28,000 | 15,000 | 1,300,000 | |
| HIV testing and counseling sessions provided | 42% | 210,000,000 | 60,000,000 | 37,000,000 | 17,000,000 | 2,600,000 | 89,000,000 | |
| Cases of sexually transmitted infections treated | 51% | 15,000,000 | 2,100,000 | 210,000 | 4,200,000 | 2,900,000 | 5,200,000 | |
| Basic care and support services provided to orphans and other vulnerable children | 22% | 6,200,000 | 360,000 | 39,000 | 52,000 | 58,000 | 5,600,000 | |
| Condoms distributed | 39% | 3,800,000,000 | 390,000,000 | 290,000,000 | 620,000,000 | 110,000,000 | 2,400,000,000 | |
| Care and support services for HIV | 49% | 16,000,000 | 3,600,000 | 370,000 | 1,300,000 | 170,000 | 10,000,000 | |
| Community-based prevention activities for HIV (targeted at high- risk groups) | 23% | 27,000,000 | 10,000,000 | 7,000,000 | 5,000,000 | 4,000,000 | 870,000 | |
| Community-based prevention activities for HIV (other) | 49% | 170,000,000 | 35,000,000 | 13,000,000 | 17,000,000 | 7,700,000 | 96,000,000 | |







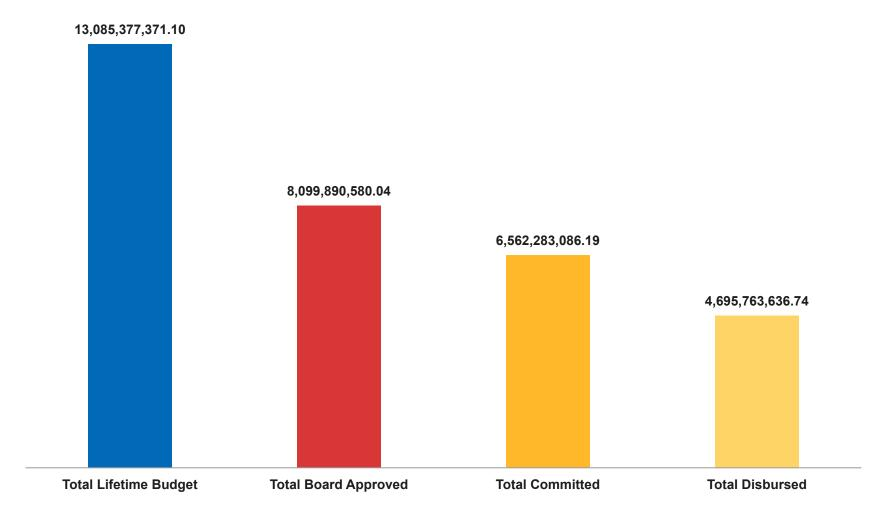




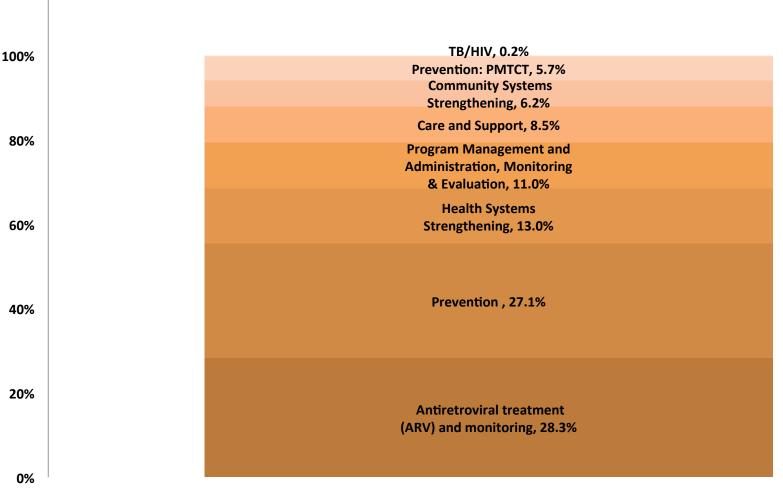




Overall investment in HIV portfolio (active grants)

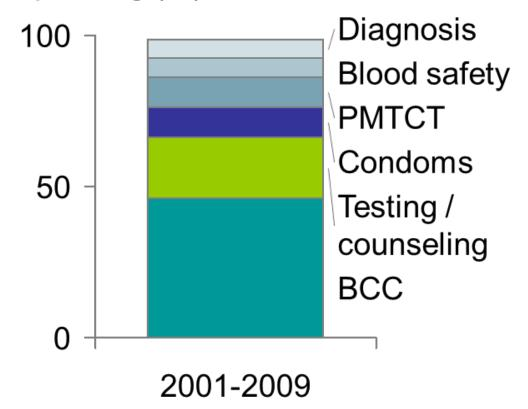


HIV/AIDS portfolio: Expenditure per SDA for active grants



HIV and AIDS: high investment in **BCC** with low evidence of impact

Share of Global Fund prevention spending (%)















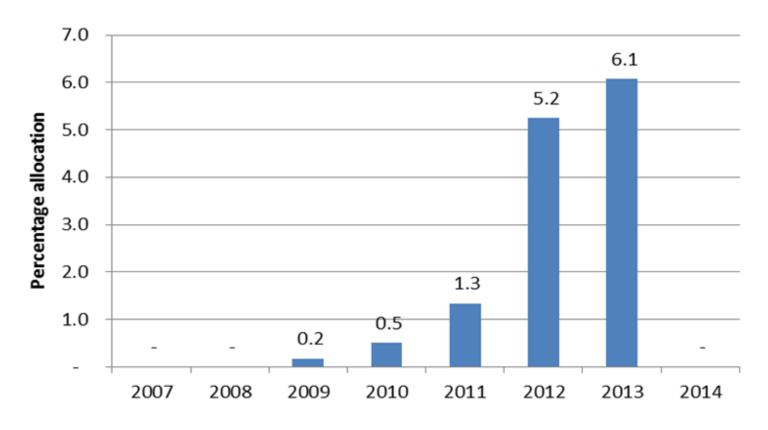
Global Fund investment in VMMC

| Country | Round | Budget | Target | |
|--------------|-------|-------------|-------------|--|
| | | USD | | |
| Burundi | R8 | 1.6 million | 20,000 | |
| Rwanda | SSF | 20 million | 2 million | |
| South Africa | SSF | 6 million | 15,000 | |
| Lesotho | R8 | 120,000 | 12,000 | |
| Zambia | R8 | 1 million | 250,000 | |
| Zimbabwe | | | | |
| Total | | 29 million | 2.3 million | |

Tanzania R9 did have a male circumcision component but the HIV component was not approved.



Voluntary Medical Male Circumcision (Zambia, Rwanda, Lesotho)



| Year | 2007 | 2008 | 2009 | 2010 | 2011 | 2012 | 2013 | 2014 |
|----------------------|-------|-------|-------|-------|-------|--------|-------|-------|
| Amount (million USD) | 0.000 | 0.000 | 0.107 | 0.473 | 3.282 | 13.435 | 5.127 | 0.000 |













Global Fund Strategy 2012-16

Strategic Objectives

1. Invest more strategically

1.1 Focus on the highest-impact countries, interventions and populations while keeping the Global Fund global

- 1.2 Fund based on quality national strategies and through national systems
- 1.3 Maximize the impact of Global Fund investments on strengthening health systems
- 1.4 Maximize the impact of Global Fund investments on improving the health of mothers and children

2. Evolve the funding model

- 2.1 Replace the rounds system with a more flexible and effective model
 - Iterative, dialogue-based application
- Early preparation of implementation
- More flexible, predictable funding opportunities
- 2.2 Facilitate the strategic refocusing of existing investments

3. Actively support grant implementation success

- 3.1 Actively manage grants based on impact, value for money and risk
- 3.2 Enhance the quality and efficiency of grant implementation
- 3.3 Make partnerships work to improve grant implementation

4. Promote and protect human rights

Strategic Actions

- 4.1 Integrate human rights considerations through the grant cycle
- 4.2 Increase investments in programs that address human rights-related barriers to access
- 4.3 Ensure that the Global Fund does not support programs that infringe human rights

5. Sustain the gains, mobilize resources

- 5.1 Increase the sustainability of Global Fundsupported programs
- 5.2 Attract additional funding from current and new sources

Strategic **Enablers**

Enhance partnerships to deliver results

Transform to improve Global Fund governance, operations and fiduciary controls















How to Increase Global Fund investments for VMMC

- Reprogramming of current funds
- New Funding opportunities



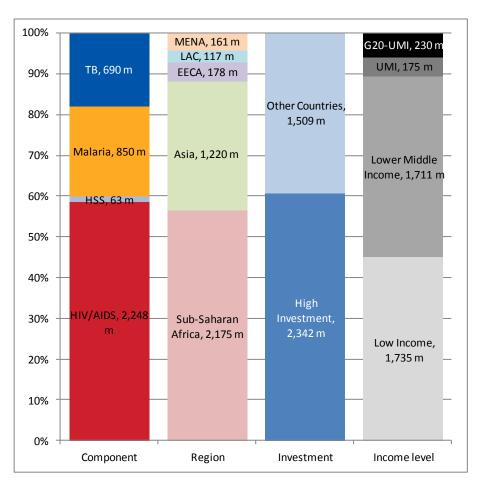








2012 Grant Renewals Pipeline Waves 6-12



155 grants (wave 6-12) to be reviewed and approved for a Total Original Phase 2 (adjusted to include Board mandated reductions) of \$3,850m**

- •Only 45% expected from LIC countries
- •61% expected from high impact countries
- •58% expected for HIV/AIDS, 22% for Malaria, 18% for TB and 2% for HSS

**2013 Renewals Pipeline: 105 grants expected for a total value of US\$2.5 billion















Reprogramming at Renewals -

Where to drive reprogramming

Identify **high-impact countries**, by disease and cross-cutting issue

Conduct in-depth country analysis and portfolio review in these targeted countries

Promote proactive reprogramming in these countries

What to drive towards

Define investment framework for each disease and cross-cutting issue; taking into account **epidemiologic profile**

Scale-up; sustain gains; phase-out investments with low returns;

Focusing on high impact interventions, under-funded initiatives, and Board/SIIC priorities*













Global Fund Renewals Pipeline 2013

| Country | Grant Number | component | Start date | End date | CCM invitation | CCM request due | LFA report due | Panel Review |
|----------------------------------|-------------------|-----------|----------------|----------------|-------------------|-----------------------|----------------------|-----------------|
| Côte d'Ivoire | CIV-910-G12- H | HI V | 01/04/201 1 | 31/03/2013 | 01-Oct-12 | 15-Dec-12 | 15- Jan-13 | Feb-13 |
| Lesotho | LSO-H- MoFDP | HI V | 01/07/201 1 | 31/03/2013 | 01-Sep-12 | 31-Dec-12 | 31- Jan-13 | Mar-13 |
| Mozambique | MOZ-911-G09- H | HI V | 01/07/201 | 30/06/201 | 01-Jan-13 | 15-Mar-13 | 15- Apr-13 | May-13 |
| Tanzania (United Republic) | TNZ-405-G06- H | HI V | 01/01/201 | 31/12/2013 | 01-Dec-12 | 1-Mar-13 | 15- Apr-13 | May-13 |
| Mozambique | MOZ-911-G10- H | HI V | 09/02/20 11 | 08/02/201 | 01-Aug-12 | 15-Oct-12 | 15- Nov-12 | Jun-13 |
| Zambia | ZAM-011-G29- H | HI V | 01/09/201 | 31/08/2013 | 01-Mar-13 | 15-May-13 | 15- Jun-13 | Jul-13 |
| Zambia | ZAM-811-G28- H | HI V | 01/09/201 | 31/08/2013 | 01-Mar-13 | 15-May-13 | 15- Jun-13 | Jul-13 |
| South Africa | SAF-H-RTC | HI V | 01/07/201 | 31/03/2013 | 01-Jun-12 | 30-Sep-12 | 15- Nov-12 | Sep-13 |
| Kenya | KEN-H-KRC | HI V | 01/12/201 1 | 30/06/201 4 | 01-Jun-13 | 30-Sep-13 | 30- Oct-13 | Dec-13 |
| Kenya | KEN-H-MOF | HI V | 01/09/201 | 30/06/201 | 01-Jun-13 | 30-Sep-13 | 30- Oct-13 | Dec-13 |















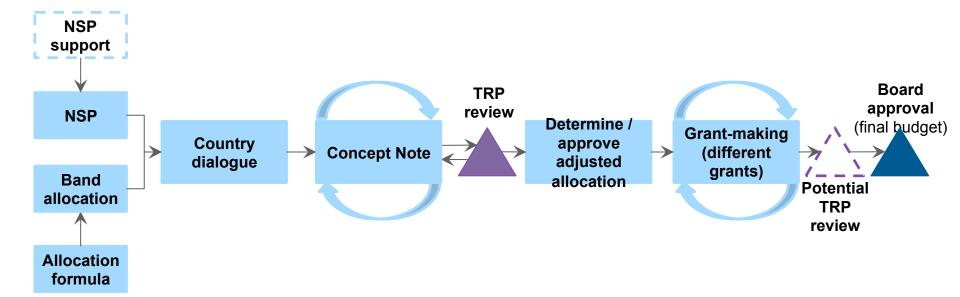
PMTCT reprogramming

Since the May 2009 Board decision to reprogram Global Fund resources for PMTCT

- 83 million reprogrammed up to Q3 2011
- 46 million mobilized as part of renewal processes from Q1 2012 –Q3 2012

Total – 129 million (minimum)

Global Fund: New funding model



What are we trying to accomplish?

Principles

- In line with GF mission
- Right balance between simplicity and thoroughness ("not making it more complicated")
- Addressing key bottlenecks of current sytem and leveradging what works
- Factoring in lessons learned/input from applicants
- Overall fit with rest of GF model/strategy
 - Grant architecture
 - Timing and modalities of resource allocations/replenishment
- Right balance between consistency/fairness (e.g. with dialogue-based process) and responsiveness/flexibility to specific situations

Objectives

- Higher quality proposals
 - In line with implementation capacity
 - Informed through all relevant local stakeholders
- Reduced transaction costs (for applicants, partners)
- **Better targeting** (to ensure strategic investments)
- Better information/better informed decision making for TRP
- Better risk management (e.g. Early warning systems at application stage)
- Improved turn-around time between application and grant signing
- Aligned with country cycles

Four tools support strategic investment

Demand forecasts

Investment framework

Unit cost benchmarks

Portfolio analysis

Provide quality estimates of demand, programmatic and financial gaps

Inform the development of requests through common guidance

Provide costing guidance
Built into framework when ready

Allow monitoring and optimization of investments





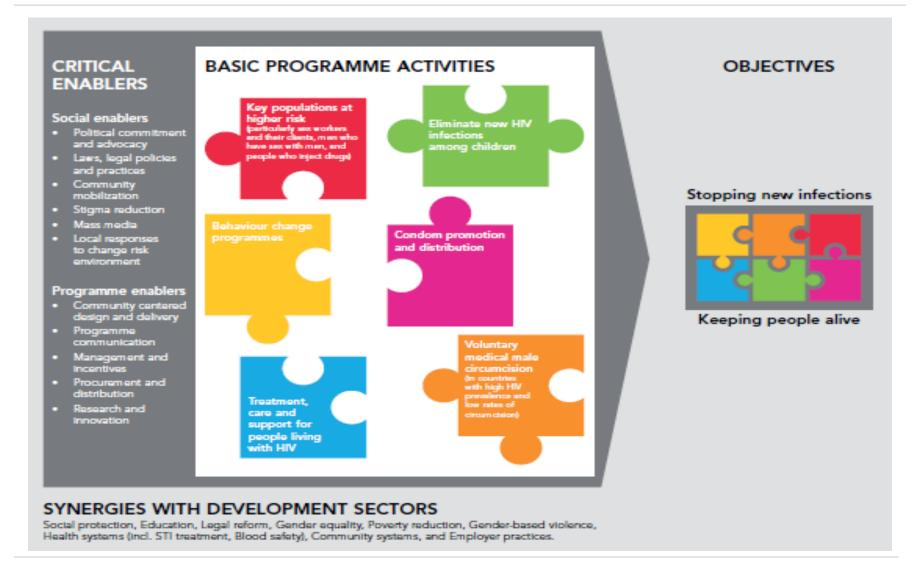








Strategic Investment Framework









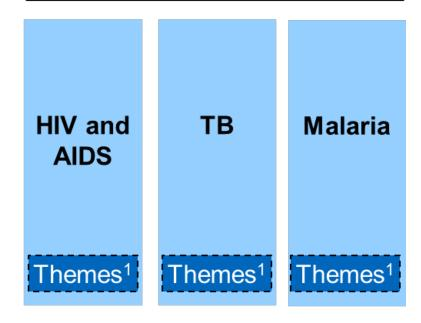






Investment Framework: one tool, several components

Draft structure



Cross-cutting Health and Community Systems Strengthening (HCSS)

1. Disease-specific HSS / CSS, human rights, gender equality and linkages to reproductive, maternal and newborn and child health (RMNCH)







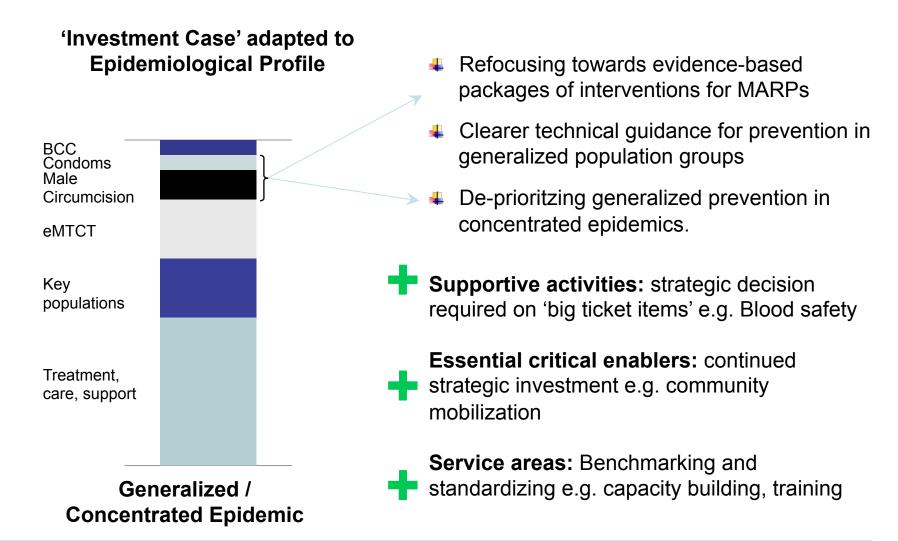








Opportunities for Refocusing Portfolio: Example of HIV















Allocation of current committed funds to PMTCT activities and other SDAs in the 22 high burden countries

| Colum n1 | Country | Total amount committed (USD) | PMTCT Contribution | ART (men) | General Prevention | Counseling and Testing | Condoms | (Care & Support) | CSS | HSS | Other |
|-------------|---------------|------------------------------|-----------------------|-------------|-----------------------|---------------------------|------------|---------------------|-------------|-------------|-------------|
| 1 | Angola | 66,673,003 | 10,107,277 | 7,430,637 | 25,838,193 | 8,015,162 | 1,451,434 | 4,503,729 | 0 | 4,168,903 | 5,157,668 |
| 2 | Botswana | | 0 | 0 | 0 | 0 | 0 | 0 | 0 | 0 | 0 |
| 3 | Burundi | 100,762,559 | 22,292,415 | 9,128,232 | 6,484,177 | 2,022,602 | 2,995,679 | 10,309,747 | 1,830,487 | 16,696,887 | 29,002,333 |
| 4 | Cameroon | 35,438,578 | 14,448,237 | 6,381,415 | 1,557,589 | 340,886 | 283,063 | 4,916,723 | 0 | 3,330,560 | 4,180,106 |
| 5 | Chad | 37,636,238 | 7,526,246 | 3,696,065 | 5,627,824 | 6,328,459 | 840,785 | 5,838,187 | 1,096,238 | 4,576,102 | 2,106,333 |
| 6 | Congo (DRC) | 113,064,771 | 22,445,859 | 11,824,617 | 14,680,711 | 3,112,082 | 1,594,455 | 2,213,733 | 0 | 16,246,696 | 40,946,618 |
| 7 | Côte d'Ivoire | 52,014,976 | 21,441,457 | 3,470,042 | 3,739,564 | 3,270,363 | 877,916 | 10,615,053 | 710,172 | 713,363 | 7,177,045 |
| 8 | Ethiopia | 358,632,151 | 94,364,413 | 68,332,850 | 9,678,394 | 40,793,380 | 38,227,005 | 41,501,840 | 48,376,980 | 12,301,257 | 5,056,033 |
| 9 | Ghana | 172,764,344 | 68,735,271 | 27,526,438 | 9,450,771 | 20,822,896 | 6,438,631 | 9,630,179 | 2,327,111 | 1,570,235 | 26,262,814 |
| 10 | India | 472,906,351 | 60,979,082 | 80,731,134 | 4,097,279 | 96,089,028 | 20,590 | 15,868,059 | 58,160,940 | 129,241,512 | 27,718,727 |
| 11 | Kenya | 223,960,782 | 95,719,487 | 56,456,598 | 27,289,425 | 1,499,952 | 0 | 10,909,858 | 444,340 | 27,844,850 | 3,796,272 |
| 12 | Lesotho | 139,499,245 | 24,884,672 | 11,113,372 | 11,832,602 | 17,027,285 | 2,536,686 | 20,152,878 | 2,652,280 | 43,041,081 | 6,258,389 |
| 13 | Malawi | 199,460,032 | 47,312,951 | 27,367,788 | 24,521,218 | 15,890,363 | 6,508,030 | 24,432,593 | 0 | 48,048,745 | 5,378,344 |
| 14 | Mozambique | 73,518,302 | 19,380,453 | 10,739,968 | 16,753,040 | 4,527,195 | 925,697 | 3,155,888 | 5,935,295 | 11,823,414 | 277,352 |
| 15 | Namibia | 97,439,569 | 19,581,193 | 9,061,158 | 12,705,322 | 2,673,314 | 5,570,563 | 11,880,494 | 1,023,449 | 28,887,565 | 6,056,512 |
| 16 | Nigeria | 223,780,303 | 71,842,082 | 30,803,711 | 11,866,003 | 13,334,328 | 0 | 20,397,941 | 0 | 44,758,764 | 30,777,473 |
| 17 | South Africa | 219,117,259 | 80,856,066 | 34,633,945 | 22,785,952 | 3,330,951 | 1,166,719 | 16,404,516 | 9,989,030 | 16,976,877 | 32,973,205 |
| 18 | Swaziland | 109,600,080 | 28,235,780 | 13,266,045 | 6,187,307 | 838,221 | 955,297 | 41,605,441 | 2,436,455 | 11,469,731 | 4,605,803 |
| 19 | Tanzania | 220,981,701 | 52,205,809 | 25,933,011 | 15,175,821 | 6,213,250 | 15,667,688 | 11,513,004 | 0 | 90,580,950 | 3,692,168 |
| 20 | Uganda | 84,722,194 | 23,615,732 | 9,902,767 | 4,243,318 | 9,464,198 | 11,383,700 | 3,179,880 | 2,380,614 | 16,278,627 | 4,273,359 |
| 21 | Zambia | 223,452,985 | 65,021,357 | 42,879,428 | 11,098,236 | 1,322,423 | 1,082,604 | 26,888,539 | 0 | 40,459,025 | 34,701,374 |
| 22 | Zimbabwe | 279,114,621 | 101,234,823 | 50,675,662 | 24,618,619 | 9,209,711 | 0 | 8,115,684 | 6,637,922 | 46,312,064 | 32,310,137 |
| | TOTAL: | 3,504,540,047 | 952,230,661 | 541,354,882 | 270,231,367 | 266,126,049 | 98,526,542 | 304,033,965 | 144,001,311 | 615,327,208 | 312,708,062 |
| | PERCENTAGE | | 27.2% | 15.4% | 7.7% | 7.6% | 2.8% | 8.7% | 4.1% | 17.6% | 8.9% |
| | | | | | | | | | | | |













Conclusions

- There has been a low investment in VMMC to date within Global Fund portfolios
- The operationalization of the Global Fund new Strategy aims to maximize investments for impact
- Opportunities to refocus investments to higher impact interventions to countries where need is greatest
- Countries should consider both reprogramming of current portfolios and also new funding opportunities